

UNIVERSITY OF CAMBRIDGE INTERNATIONAL EXAMINATIONS International General Certificate of Secondary Education

	CANDIDATE NAME			
	CENTRE NUMBER		CANDIDATE NUMBER	
	PHYSICAL SCI	ENCE		0652/51
	Paper 5 Practic	al Test	Oc	tober/November 2011
				1 hour 30 minutes
	Candidates ans	wer on the Question Paper.		
	Additional Mater	ials: As listed in Instructions to Supervisors		
* 💻	READ THESE I	NSTRUCTIONS FIRST		

Write your Centre number, candidate number and name on all the work you hand in. Write in dark blue or black pen.

You may use a pencil for any diagrams, graphs or rough working.

Do not use staples, paper clips, highlighters, glue or correction fluid.

DO NOT WRITE IN ANY BARCODES.

Answer all questions.

Chemistry practical notes for this paper are printed on page 12.

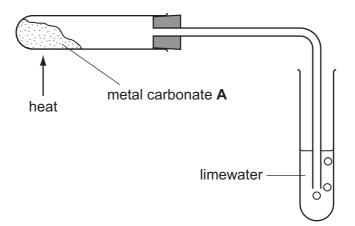
At the end of the examination, fasten all your work securely together. The number of marks is given in brackets [] at the end of each question or part question.

For Examiner's Use		
1		
2		
Total		

This document consists of 8 printed pages and 4 blank pages.



- **1** You are going to investigate the thermal decomposition of three metal carbonates, comparing the thermal decomposition of each carbonate with the reactivity of its metal with acid. Finally, you will identify an unknown metal.
 - (a) (i) Place compound A, which is a metal carbonate, in a clean hard glass test-tube. Place about 3 cm³ of limewater in a second test-tube. Connect the bung of the delivery tube to the test-tube containing A and place the delivery tube into the limewater as shown in Fig. 1.1.





(ii) Heat the tube containing compound **A** with a hot flame, starting the clock as you do so. When the limewater becomes milky, stop the clock and **immediately** remove the delivery tube from the limewater.

Record the time taken, in seconds, for the limewater to become milky, as well as any colour change to the carbonate, in Table 1.1.

compound	name and formula	time/s	colour change
A	zinc carbonate, ZnCO ₃		
В	magnesium carbonate, MgCO ₃		
С	unknown metal carbonate, X CO ₃		

	Та	b	le	1	.1	
--	----	---	----	---	----	--

[1]

For

Examiner's Use

(iii) Repeat (a)(i) and (a)(ii) with the compounds **B** and **C**, using fresh limewater each time. Record the results in Table 1.1. [2]

Keep the test-tube containing the result of heating compound C for part (c).

(iv) List the metal carbonates in order of their speed of turning limewater milky (speed of thermal decomposition).

1 (fastest)	
2	
3 (slowest)	 [1]

(v) Name the gas produced by the thermal decomposition of a metal carbonate.

name [1]

(b) (i) Place a piece of zinc into a clean test-tube. Place a piece of magnesium into a second test-tube and a piece of unknown metal X into a third test-tube. Add about 3 cm³ of dilute sulfuric acid to each test-tube.

Record your observations in Table 1.2.

Table 1.2

metal	observations
zinc	
magnesium	
unknown metal X	

[3]

[1]

For

Examiner's Use

(ii) List the metals tested in (b)(i) in order of reactivity.

1 (most reactive)

2

3 (least reactive)

.....

(iii) Compare your answers to (a)(iv) and (b)(ii).

Can the order of reactivity of metals be used to predict the order of speed of thermal decomposition of metal carbonates?

Explain your answer.

[1]

(c) Empty the contents of the test-tube in which compound C was heated into a beaker. Add about 10 cm³ of dilute sulfuric acid and stir well. Filter the resulting mixture into two Examiner's clean test-tubes. Keep the filtrate for parts (c)(i) and (c)(ii).

For

Use

(i) Carefully add dilute sodium hydroxide to the filtrate in one of the test-tubes until there is no further change.

Record your observation.[1] (ii) To the other test-tube containing the filtrate, add a piece of zinc. Record your observations. [2] (iii) Identify metal X and state two pieces of evidence to support this. metal **X** is evidence 1 evidence 2 [2]

5

Please turn over for Question 2.

- 2 You are going to investigate how the angle of swing, θ, affects the time period for one oscillation, **T**, of a simple pendulum. You will also use your results to calculate the acceleration due to gravity, **g**.
 - (a) Set up your pendulum as in Fig. 2.1, using the apparatus provided, such that the length, *l*, is 30 cm.

Clamp the cork and secure the protractor card to the cork with the short pin. Attach the protractor to the card as shown, using the long pin. Suspend the pendulum from the long pin.

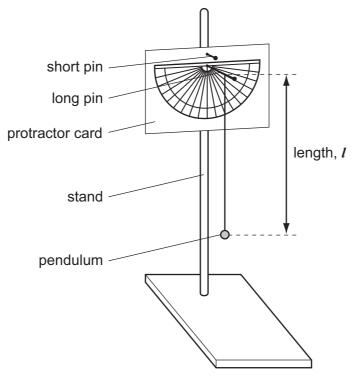
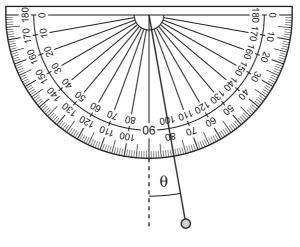


Fig. 2.1

Displace the pendulum by θ = 10° as shown in Fig. 2.2.





(i) Release the pendulum and start the clock at the same time. Stop the clock when the pendulum has completed ten oscillations. (One oscillation is swinging away from and back to the release point). Record the time in Table 2.1 to 0.1 second.

(ii) Repeat the experiment for θ = 10° a further four times and record the results in Table 2.1.

For Examiner's Use

(iii) Now carry out the experiment five times each for angles of swing θ = 20° and θ = 30° recording all results in Table 2.1.

	time for 10 oscillations/s		
	θ = 10°	θ = 20°	θ = 30°
1			
2			
3			
4			
5			
average for 10 oscillations/s			
period, T/s			

Table 2.1

[5]

- (b) (i) Calculate the average time for 10 oscillations for each angle of swing, θ. Record your averages in Table 2.1.
 - (ii) Calculate the period, **T** (the time for one oscillation), from the average for 10 oscillations for each angle of swing, **0**. Record values of **T** in Table 2.1. [1]
 - (iii) Describe the relationship between the period, T, and the angle of swing, θ .

[1]

(iv) Explain how you can tell that the period, T, is **not** proportional to the angle of swing, θ . Examiner's

...... [1]

(c) Use the period **T** for θ = 10° in Table 2.1 to calculate the acceleration due to gravity, **g**, using the formula below. You must include units in your answer. (the length of the pendulum, *l*, must be in metres).

 $\mathbf{g} = \frac{39.5 \times \mathbf{l}}{\mathbf{T}^2}$

g = _____ units _____ [3]

For

Use

(d) (i) Explain why you timed 10 oscillations in your experiments rather than timing just one oscillation to obtain the period, T, directly.

.....

......[1]

(ii) Suggest one possible source of error in this experiment to find a value for g.

[1] (iii) For the source of error you have chosen in (d)(ii), describe how this error could be reduced.

[1]

9

10

11

CHEMISTRY PRACTICAL NOTES

Test for anions

anion	test	test result
carbonate (CO ₃ ²⁻)	add dilute acid	effervescence, carbon dioxide produced
chloride (Cl ⁻) [in solution]	acidify with dilute nitric acid, then add aqueous silver nitrate	white ppt.
nitrate (NO₃⁻) [in solution]	add aqueous sodium hydroxide then aluminium foil; warm carefully	ammonia produced
sulfate (SO ₄ ²⁻) [in solution]	acidify then add aqueous barium chloride <i>or</i> aqueous barium nitrate	white ppt.

Test for aqueous cations

cation	effect of aqueous sodium hydroxide	effect of aqueous ammonia
ammonium (NH_4^+)	ammonia produced on warming	-
copper(II) (Cu ²⁺)	light blue ppt., insoluble in excess	light blue ppt., soluble in excess giving a dark blue solution
iron(II) (Fe ²⁺)	green ppt., insoluble in excess	green ppt., insoluble in excess
iron(III) (Fe ³⁺)	red-brown ppt., insoluble in excess	red-brown ppt., insoluble in excess
zinc (Zn ²⁺)	white ppt., soluble in excess giving a colourless solution	white ppt., soluble in excess giving a colourless solution

Test for gases

gas	test and test results
ammonia (NH ₃)	turns damp red litmus paper blue
carbon dioxide (CO ₂)	turns limewater milky
chlorine (Cl ₂)	bleaches damp litmus paper
hydrogen (H ₂)	"pops" with a lighted splint
oxygen (O ₂)	relights a glowing splint

Permission to reproduce items where third-party owned material protected by copyright is included has been sought and cleared where possible. Every reasonable effort has been made by the publisher (UCLES) to trace copyright holders, but if any items requiring clearance have unwittingly been included, the publisher will be pleased to make amends at the earliest possible opportunity.

University of Cambridge International Examinations is part of the Cambridge Assessment Group. Cambridge Assessment is the brand name of University of Cambridge Local Examinations Syndicate (UCLES), which is itself a department of the University of Cambridge.